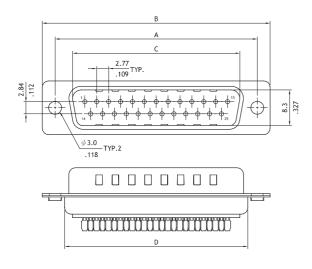


## **CD51 Series Solder D-Sub**

- Mate with standard D-Sub
- With metal shell and solder contacts
- Riveted Hex nuts options available

## RoHS compliant



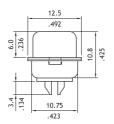


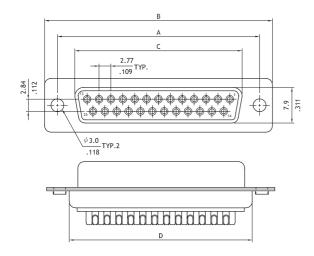


**FL** :E159616

Plug Connector

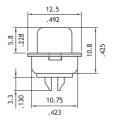
Circuits	Dimension				
Circuits	Α	В	С	D	
9	25.00(.984)	30.8(1.213)	16.92(.666)	19.2(.756)	
15	33.32(1.312)	39.2(1.543)	25.25(.994)	27.7(1.091)	
25	47.04(1.852)	53.1(2.091)	38.96(1.534)	41.1(1.618)	
37	63.50(2.500)	69.4(2.732)	55.42(2.182)	57.3(2.256)	
50	61.00(2.402)	67.0(2.638)	52.81(2.079)	55.1(2.169)	





## Receptacle connector

	Circuits	Dimension				
		А	В	С	D	
	9	25.00(.984)	30.8(1.213)	16.3(.642)	19.2(.756)	
	15	33.32(1.312)	39.2(1.543)	24.6(.969)	27.7(1.091)	
	25	47.04(1.852)	53.1(2.091)	38.3(1.508)	41.1(1.618)	
	37	63.50(2.500)	69.4(2.732)	54.8(2.157)	57.3(2.256)	
	50	61.00(2.402)	67.0(2.638)	52.2(2.055)	55.1(2.169)	



## Ordering Code

**CD 5 1** 









- Series No.
- **2** Contacts: 9,15,25,37,50
- **3** Connector type:

P= Plug

S= Receptacle

- 4 Plating code:
  - A= Selective Gold flash over Nickel
  - \*Optional plating available but MOQ requested
- **5** Insulator Color:

1=Black

\*Optional insulator color consult manufacturer

- 6 Other options:
  - 00= with ø3.05mm holes on shell(Standard)
  - A0= Riveted #4-40 UNC close nuts on front shell
  - B0= Riveted #4-40 UNC open nuts on front shell
  - C0= Riveted #4-40 UNC open nuts on rear shell
  - \*Special options Consult manufacturer