

1.6X0.8mm SMD CHIP LED LAMP

Super Bright Green Part Number: KPT-1608SGC

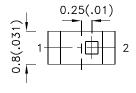
Features

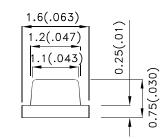
- 1.6mmX0.8mm SMT LED, 0.75mm thickness.
- Low power consumption.
- Wide viewing angle.
- Ideal for backlight and indicator.
- Various colors and lens types available.
- Package: 2000pcs / reel .
- Moisture sensitivity level : level 3.
- RoHS compliant.

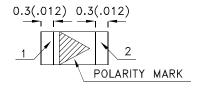
Description

The Super Bright Green source color devices are made with Gallium Phosphide Green Light Emitting Diode.

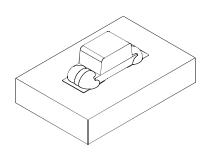
Package Dimensions











- 1. All dimensions are in millimeters (inches).
- 2. Tolerance is $\pm 0.1(0.004")$ unless otherwise noted.
- The specifications, characteristics and technical data described in the datasheet are subject to change without prior notice.
 The device has a single mounting surface. The device must be mounted according to the specifications.

SPEC NO: DSAA5147 **REV NO: V.22** DATE: SEP/03/2010 PAGE: 1 OF 5 CHECKED: Allen Liu APPROVED: WYNEC DRAWN: F.F.Zhou ERP: 1203001741

Selection Guide

Part No.	Dice	Lens Type	lv (mcd) [2] @ 20mA		Viewing Angle [1]
			Min.	Тур.	201/2
KPT-1608SGC	Super Bright Green (GaP)	Water Clear	8	15	120°

- Notes: 1. θ 1/2 is the angle from optical centerline where the luminous intensity is 1/2 of the optical peak value. 2. Luminous intensity/ luminous Flux: +/-15%.

Electrical / Optical Characteristics at TA=25°C

Symbol	Parameter	Device	Тур.	Max.	Units	Test Conditions
λpeak	Peak Wavelength	Super Bright Green	565		nm	IF=20mA
λD [1]	Dominant Wavelength	Super Bright Green	568		nm	IF=20mA
Δλ1/2	Spectral Line Half-width	Super Bright Green	30		nm	IF=20mA
С	Capacitance	Super Bright Green	15		pF	VF=0V;f=1MHz
VF [2]	Forward Voltage	Super Bright Green	2.2	2.5	V	IF=20mA
lr	Reverse Current	Super Bright Green		10	uA	V _R =5V

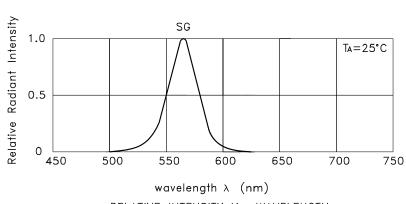
- Notes: 1.Wavelength: +/-1nm. 2. Forward Voltage: +/-0.1V.

Absolute Maximum Ratings at TA=25°C

Absolute Maximum Natings at 1A 25 6					
Parameter	Super Bright Green	Units			
Power dissipation	62.5	mW			
DC Forward Current	25	mA			
Peak Forward Current [1]	140	mA			
Reverse Voltage	5	V			
Operating Temperature	-40°C To +85°C				
Storage Temperature	-40°C To +85°C				

Note: 1. 1/10 Duty Cycle, 0.1ms Pulse Width.

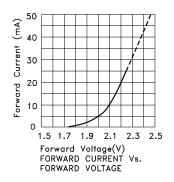
SPEC NO: DSAA5147 **REV NO: V.22** DATE: SEP/03/2010 PAGE: 2 OF 5 APPROVED: WYNEC **CHECKED: Allen Liu** DRAWN: F.F.Zhou ERP: 1203001741

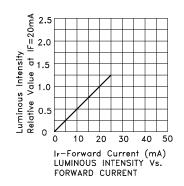


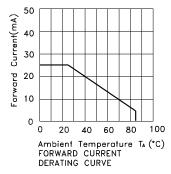
RELATIVE INTENSITY Vs. WAVELENGTH

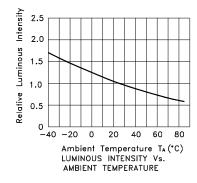
Super Bright Green

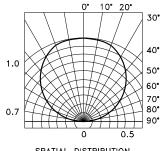
KPT-1608SGC











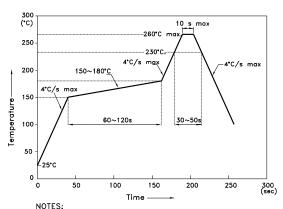
SPATIAL DISTRIBUTION

SPEC NO: DSAA5147 **REV NO: V.22** DATE: SEP/03/2010 PAGE: 3 OF 5 APPROVED: WYNEC **CHECKED: Allen Liu** ERP: 1203001741 DRAWN: F.F.Zhou

KPT-1608SGC

Reflow soldering is recommended and the soldering profile is shown below. Other soldering methods are not recommended as they might cause damage to the product.

Reflow Soldering Profile For Lead-free SMT Process.



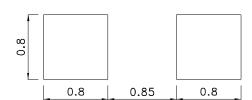
- NOTES:

 1.We recommend the reflow temperature 245°C(+/-5°C). The maximum soldering temperature should be limited to 260°C.

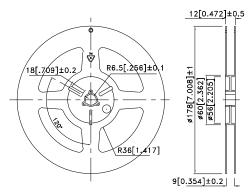
 2.Don't cause stress to the epoxy resin while it is exposed to high temperature.
 - to high temperature.

 3.Number of reflow process shall be 2 times or less.

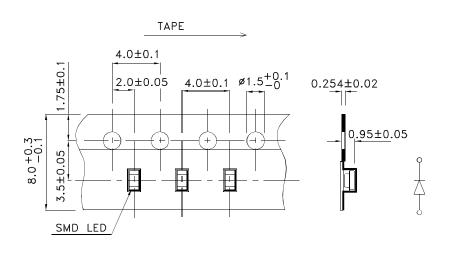
Recommended Soldering Pattern (Units: mm; Tolerance: ± 0.1)



Reel Dimension

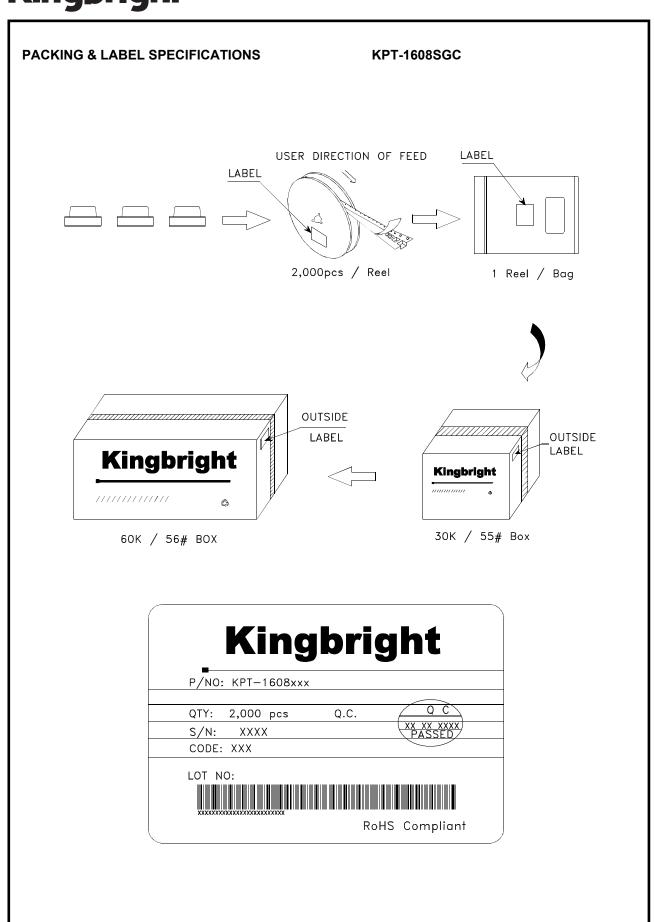


Tape Dimensions (Units : mm)



 SPEC NO: DSAA5147
 REV NO: V.22
 DATE: SEP/03/2010
 PAGE: 4 OF 5

 APPROVED: WYNEC
 CHECKED: Allen Liu
 DRAWN: F.F.Zhou
 ERP: 1203001741



SPEC NO: DSAA5147 APPROVED: WYNEC REV NO: V.22 CHECKED: Allen Liu DATE: SEP/03/2010 DRAWN: F.F.Zhou PAGE: 5 OF 5 ERP: 1203001741