

PRODUCT DATASHEET C13239_HB-2X2-M-BLIND

HB-2X2-M-BLIND

 ${\sim}25^\circ$ medium beam without centre screw hole for easier potting

SPECIFICATION:

Dimensions	50.0 x 50.0 mm
Height	8.5 mm
Fastening	glue, pin
ROHS compliant	yes 🛈



MATERIALS:

Component	Туре	Material	Colour	Finish	Length
HB-2X2-M-BLIND	Multi-lens	PMMA	clear		50.0

ORDERING INFORMATION:

Component

C13239_HB-2X2-M-BLIND » Box size: 480 x 280 x 300 mm

Qty in box	MOQ	MPQ	Box weight (kg)
800	160	160	9.3

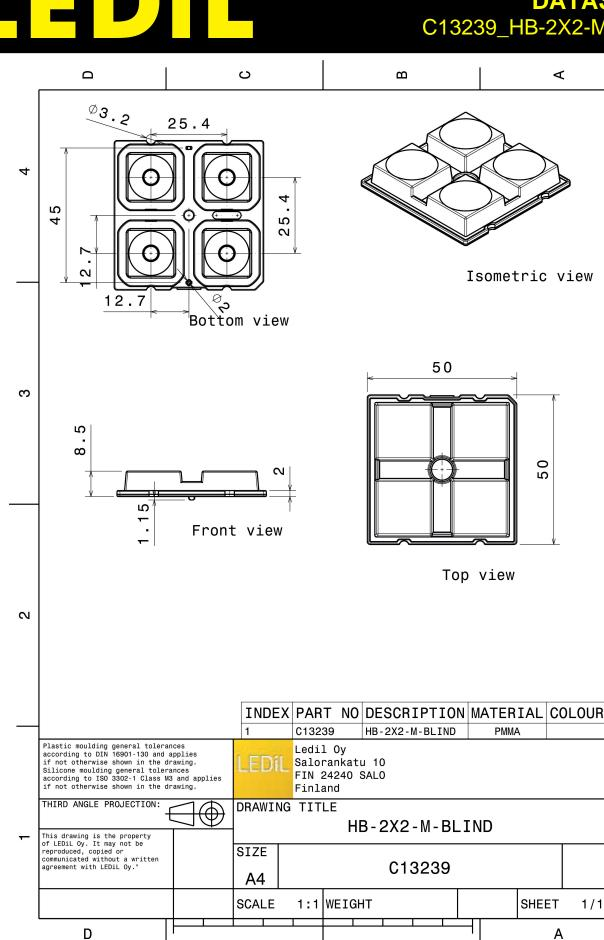
PRODUCT DATASHEET C13239_HB-2X2-M-BLIND

4

3

2

1




R

See also our general installation guide: www.ledil.com/installation_guide



CREES LED XP-G FWHM / FWTM 31.0° / 54.0° Efficiency 91 % Peak intensity 3.1 cd/lm LEDs/each optic 1 Light colour/type White Required components:	Light distribution files
CREES LED XP-G2 FWHM / FWTM 33.0° / 54.0° Efficiency 93 % Peak intensity 3.4 cd/lm LEDs/each optic 1 Light colour/type White Required components:	Light distribution files
LED XT-E FWHM / FWTM 25.0° / 46.0° Efficiency 92 % Peak intensity 3.7 cd/lm LEDs/each optic 1 Light colour/type White Required components:	Image: state of the state of







OSRAM Opto Semiconductors		20*
LED FWHM / FWTM Efficiency Peak intensity LEDs/each optic Light colour/type Required compone	OSLON Square PC 30.0° / 54.0° 91 % 3.4 cd/lm 1 White nts:	
		Light distribution files
SAMSI LED FWHM / FWTM Efficiency Peak intensity LEDs/each optic Light colour/type Required compone	LH351Z 32.0° / 52.0° 93 % 2.9 cd/lm 1 White	Light distribution files
SEQUL SEMICONDUCTOR LED FWHM / FWTM Efficiency Peak intensity LEDs/each optic Light colour/type Required compone	Z5M1/Z5M2 30.0° / 52.0° 90 % 3.4 cd/lm 1 White nts:	
		Light distribution files



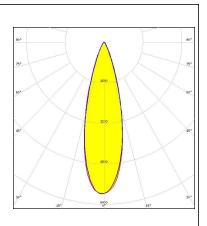
TOSHIBA Leading Innovation » LED FWHM / FWTM Efficiency Peak intensity LEDs/each optic Light colour/type Required compone	TL1L4 25.0° / 46.0° 85 % 3.5 cd/lm 1 White ents:	Light distribution files	205 20 20 20 20 20 20 20 20 20 20 20 20 20
		g.n dien bonon mos	
TRIDON LED FWHM / FWTM Efficiency Peak intensity LEDs/each optic Light colour/type Required compone	RLE 2x4 2000lm HP EXC2 OTD 31.0° / 47.0° 93 % 3.7 cd/lm 1 White	Light distribution files	200 200 200 200 200 200 200 200
TRIDON LED FWHM / FWTM Efficiency Peak intensity LEDs/each optic Light colour/type Required compone	RLE G1 49x121mm 2000lm xxx EXC OTD 29.0° / 53.0° 94 % 3 cd/lm 1 White	Light distribution files	



TRIDONIC

LED	RLE G1	
FWHM / FWTM	29.0°/5	
Efficiency	94 %	
Peak intensity	3 cd/lm	
LEDs/each optic	1	
Light colour/type	White	
Required components:		

RLE G1 49x133mm 2000lm xxx EXC OTD 29.0° / 53.0° 94 % 3 cd/lm 1 White



Light distribution files

TRIDONIC LED RLE G1 49x223mm 4000lm xxx EXC OTD FWHM / FWTM 29.0° / 53.0° Efficiency 94 % Peak intensity 3 cd/lm LEDs/each optic 1 Light colour/type White Required components: Light distribution files TRIDONIC LED RLE G1 49x245mm 4000lm xxx EXC OTD FWHM / FWTM 29.0° / 53.0° Efficiency 94 % Peak intensity 3 cd/lm LEDs/each optic 1 Light colour/type White Required components:

Light distribution files



OPTICAL RESULTS (SIMULATED):

OSRAM Opto Semiconductors			32. 20. 20. 20.
LED	OSLON Square CSSRM2/CSSRM3		60*
FWHM / FWTM	32.0° / 49.0°		- 150
Efficiency	93 %		43° 43°
Peak intensity	4 cd/lm		2000
LEDs/each optic	1		
Light colour/type	White		
Required components	5:		30 ¹ 25 ¹ 0 ¹ 25 ¹
		Light distribution files	



PRODUCT DATASHEET C13239_HB-2X2-M-BLIND

GENERAL INFORMATION:

NOTE: The typical beam angle will be changed by different color, chip size and chip position tolerance. The typical total beam angle is the full angle measured where the luminous intensity is half of the peak value.

MATERIALS:

As part of our continuous research and improvement processes, and to ensure the best possible quality and availability of our products, LEDiL reserves the right to change material grades without notice.

PRODUCT DATA USER AGREEMENT AND DISCLAIMER:

The measured data in the provided downloadable LEDiL Product Datasheets and Mechanical 2D-Drawings is rounded and provided as reference for planning. LEDiL Oy's optical specifications have been verified by conducting performance testing of the products in accordance with the company's quality system. The reported data are averaged results of multiple measurements with typical variation. LEDiL Oy reserves the right to without prior notification make changes and improvements to its products.

LEDiL Oy assumes neither warranty, nor guarantee nor any other liability of any kind for the contents and correctness of the provided data. The provided data has been generated with highest diligence but the provided data may in reality not represent the complete possible variation range of all intrinsic parameters. Therefore, in certain cases a deviation from the provided data could occur.

LEDiL Oy reserves the right to undertake technical changes of its products without further notification which could lead to changes in the provided data. LEDiL Oy assumes no liability of any kind for the possible deviation from any provided data or any other damage resulting from the usage of the provided data.

The user agrees to this disclaimer and user agreement with the download or usage of the provided files.

LEDiL Oy

Joensuunkatu 13 FI-24240 SALO Finland

LEDiL Inc. 228 West Page Street Suite D Sycamore IL 60178 USA

Ledil Optics Technology (Shenzhen) Co., Ltd. # 405 , Block B Casic Motor Building Shenzhen 518057 P.R.CHINA

Local sales and technical support www.ledil.com/ where_to_buy

Shipping locations Poznan, Poland Hong Kong, China

Distribution Partners www.ledil.com/

where_to_buy