

ADELIA-70-M

~24° medium beam

SPECIFICATION:

Dimensions Ø 69.7 Height 42.8 mm Fastening snaps **ROHS** compliant yes 🕕



MATERIALS:

Material Colour **Finish** Component **Type** Coating ADELIA-70-M Reflector Aluminium Anodized metal gloss

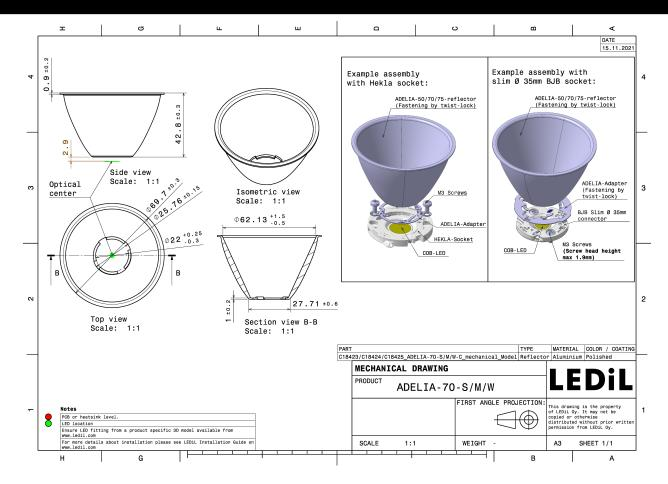
ORDERING INFORMATION:

Component Qty in box MOQ MPQ Box weight (kg)

840 C18424_ADELIA-70-M 70 70 14.0 » Box size: 400 x 300 x 300 mm



PRODUCT DATASHEET C18424_ADELIA-70-M



See also our general installation guide: www.ledil.com/installation_guide

Published: 23/06/2022

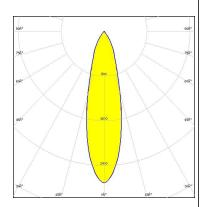


OPTICAL RESULTS (MEASURED):



LED V18 Gen 8-9
FWHM / FWTM 27.0° / 62.0°
Efficiency 84 %
Peak intensity 2.7 cd/lm
LEDs/each optic 1
Light colour/type White
Required components:

C18432_ADELIA-ADAPTER-C Bender Wirth: 639b Hekla XL







LED V10 Gen 8-9 18.0° / 36.0° FWHM / FWTM Efficiency 88 % Peak intensity 5.4 cd/lm LEDs/each optic 1 Light colour/type White Required components:

C18431_ADELIA-ADAPTER-B

BJB: 47.360.1020

Light distribution files

bridgelux

LFD V13 Gen 8-9 FWHM / FWTM 23.0° / 53.0° Efficiency 84 % Peak intensity 3.6 cd/lm LEDs/each optic 1 Light colour/type White Required components:

C18432_ADELIA-ADAPTER-C

Light distribution files

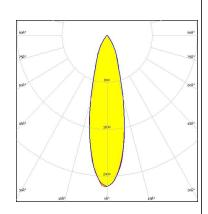
Bender Wirth: 633c Hekla



V18 Gen 8-9 FWHM / FWTM 26.0° / 60.0° Efficiency 79 % Peak intensity 2.6 cd/lm LEDs/each optic Light colour/type White Required components:

C18432_ADELIA-ADAPTER-C

Bender Wirth: 639b Hekla XL



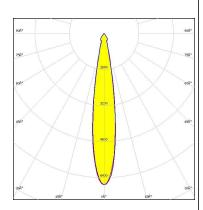


bridgelux

LED V6 HD Gen 7 FWHM / FWTM 17.1° / 32.2 + 31.2°

Efficiency 93 %
Peak intensity 6.7 cd/lm
LEDs/each optic 1
Light colour/type White
Required components:

F15253_HEKLA-SOCKET-A C18432_ADELIA-ADAPTER-C



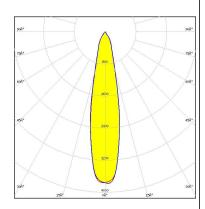
Light distribution files

bridgelux.

LED VERO13
FWHM / FWTM 22.0° / 50.0°
Efficiency 84 %
Peak intensity 3.8 cd/lm
LEDs/each optic 1
Light colour/type White

Required components:

C18264_HEKLA-SOCKET-VERO18 C18432_ADELIA-ADAPTER-C



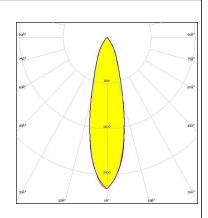
Light distribution files

bridgelux.

LED VERO18
FWHM / FWTM 26.0° / 60.0°
Efficiency 81 %
Peak intensity 2.7 cd/lm
LEDs/each optic 1
Light colour/type White

Required components:

C18264_HEKLA-SOCKET-VERO18 C18432_ADELIA-ADAPTER-C





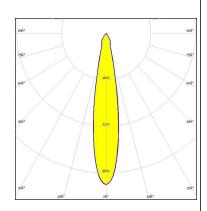
CREE \$

LED CMU10xx FWHM / FWTM 20.0° / 36.0° Efficiency 88 % Peak intensity 5.2 cd/lm LEDs/each optic Light colour/type White

Required components:

C18431_ADELIA-ADAPTER-B

BJB: 47.360.1020



Light distribution files

CREE \$

LFD CXA/B 15xx FWHM / FWTM 18.0° / 34.0° 87 % Efficiency Peak intensity 5.5 cd/lm LEDs/each optic 1 White Light colour/type Required components:

F17436_HEKLA-G2-D C18432_ADELIA-ADAPTER-C

Light distribution files

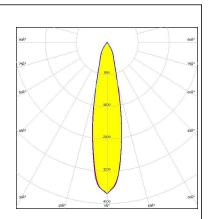
CREE \$

LED CXA/B 1830 FWHM / FWTM 22.0° / 52.0° Efficiency 85 % Peak intensity 3.8 cd/lm LEDs/each optic Light colour/type White

Required components:

C18432_ADELIA-ADAPTER-C

Bender Wirth: 637b Hekla



Light distribution files



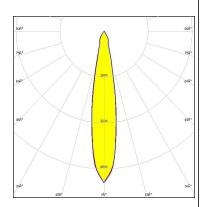
SAMSUNG

LC003D / LC006D / LC009D / LC013D LFD

 $\mathsf{FWHM}\,/\,\mathsf{FWTM}$ 18.0° / 36.0° Efficiency 87 % Peak intensity 5.3 cd/lm LEDs/each optic Light colour/type White

Required components: F17435_HEKLA-G2-C

C18432_ADELIA-ADAPTER-C



Light distribution files

SAMSUNG

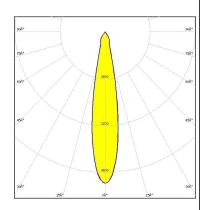
LC003D / LC006D / LC009D / LC013D LFD

FWHM / FWTM 20.1° / 36.2 + 37.2°

Efficiency 90 % Peak intensity 5.2 cd/lm LEDs/each optic 1 Light colour/type White

Required components: F17435_HEKLA-G2-C

C18432_ADELIA-ADAPTER-C



Light distribution files

SAMSUNG

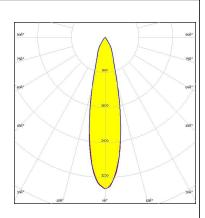
LC016D / LC019D / LC026D / LC033D

FWHM / FWTM 24.1° / 56.3 + 55.3°

Efficiency 88 % Peak intensity 3.5 cd/lm LEDs/each optic White Light colour/type Required components:

F17438_HEKLA-G2-I

C18432_ADELIA-ADAPTER-C



Light distribution files



SAMSUNG

LED LC016D / LC019D / LC026D / LC033D

FWHM / FWTM 24.0° / 56.0°

Efficiency 85 %

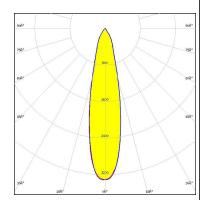
Peak intensity 3.3 cd/lm

LEDs/each optic 1

Light colour/type White

Required components: F17438_HEKLA-G2-I

C18432_ADELIA-ADAPTER-C





PRODUCT DATASHEET C18424 ADELIA-70-M

GENERAL INFORMATION:

NOTE: The typical beam angle will be changed by different color, chip size and chip position tolerance. The typical total beam angle is the full angle measured where the luminous intensity is half of the peak value.

Due to use of high power COB's with this product, special attention to proper thermal design is highly recommended. LEDiL has no liability for direct, indirect or consecutive damages arising from the LEDiL products being used outside of the recommended temperature range.

MATERIALS:

As part of our continuous research and improvement processes, and to ensure the best possible quality and availability of our products, LEDiL reserves the right to change material grades without notice.

PRODUCT DATA USER AGREEMENT AND DISCLAIMER:

The measured data in the provided downloadable LEDiL Product Datasheets and Mechanical 2D-Drawings is rounded and provided as reference for planning. LEDiL Oy's optical specifications have been verified by conducting performance testing of the products in accordance with the company's quality system. The reported data are averaged results of multiple measurements with typical variation. LEDiL Oy reserves the right to without prior notification make changes and improvements to its products.

LEDiL Oy assumes neither warranty, nor guarantee nor any other liability of any kind for the contents and correctness of the provided data. The provided data has been generated with highest diligence but the provided data may in reality not represent the complete possible variation range of all intrinsic parameters. Therefore, in certain cases a deviation from the provided data could occur.

LEDiL Oy reserves the right to undertake technical changes of its products without further notification which could lead to changes in the provided data. LEDiL Oy assumes no liability of any kind for the possible deviation from any provided data or any other damage resulting from the usage of the provided data.

The user agrees to this disclaimer and user agreement with the download or usage of the provided files.

LEDIL Oy

Joensuunkatu 7 FI-24240 SALO Finland

LEDiL Inc.

228 West Page Street Suite D Sycamore IL 60178 USA

Ledil Optics Technology (Shenzhen) Co., Ltd.

405, Block B Casic Motor Building Shenzhen 518057 P.R.CHINA

Local sales and technical support

www.ledil.com/ where_to_buy

Shipping locations

Poznan, Poland Hong Kong, China

Distribution Partners

www.ledil.com/ where_to_buy