

PRODUCT DATASHEET C18428_ADELIA-75-M

ADELIA-75-M

~24° medium beam

SPECIFICATION:

Dimensions	Ø 74.7
Height	42.8 mm
Fastening	snaps
ROHS compliant	yes 🕕



MATERIALS:

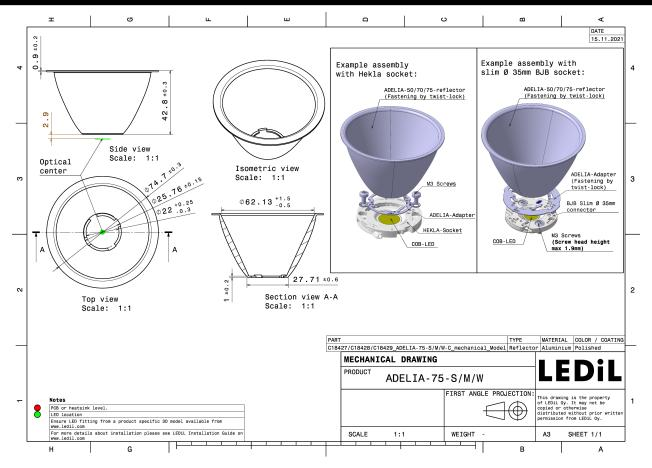
Component	Туре	Material	Colour	Finish	Coating
ADELIA-75-M	Reflector	Aluminium	metal	gloss	Anodized

ORDERING INFORMATION:

Component	Qty in box	MOQ	MPQ	Box weight (kg)
C18428_ADELIA-75-M	840	70	70	14.1
» Box size: 400 x 300 x 300 mm				



PRODUCT DATASHEET C18428_ADELIA-75-M



See also our general installation guide: www.ledil.com/installation_guide



bridgelux. LED FWHM / FWTM Efficiency Peak intensity LEDs/each optic Light colour/type Required components C18432_ADELIA-/		59* 39 59 59 59 50 50 50 50 50 50 50 50 50 50 50 50 50	64 22°
Bender Wirth: 639	o Hekla XL	Light distribution files	
bridgelux. LED FWHM / FWTM Efficiency Peak intensity LEDs/each optic Light colour/type Required components F15253_HEKLA-S C18432_ADELIA-/	OCKET-A	Light distribution files	er 200 200 200 200 200 200 200 200 200 20
CITIZEN	1	55 ⁴	
LED	CLL03x/CLU03x	\sim	200
FWHM / FWTM	24.0° / 54.0°	29*	
Efficiency	86 %		1500
Peak intensity	3.6 cd/lm	g.	454
LEDs/each optic Light colour/type	1 White		2430
Required components			
F17438_HEKLA-G			2200
C18432_ADELIA-A		24	0,* _35* 34.*



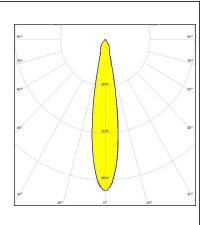
CITIZEN	Ŋ	»*	90*
LED	CLL03x/CLU03x	37	75*
FWHM / FWTM	22.0° / 54.0°		60°
Efficiency	86 %		
Peak intensity	3.6 cd/lm		
LEDs/each optic	1	e7*	45°
Light colour/type	White		
Required component	s:		
C18431_ADELIA-		312	36.
BJB: 47.360.1010		Light distribution files	
		264	90°
LED	CXA/B 15xx	$\wedge \wedge \wedge$	T
FWHM / FWTM	18.0° / 34.0°	60 ²	60*
Efficiency	87 %		
Peak intensity	5.5 cd/lm		
LEDs/each optic	1	g*	45°
Light colour/type	White		
Required component			
F17436_HEKLA-G		4500	
C18432_ADELIA-		20° 0° 25°	36*
		Light distribution files	
		20*	90°
LED	CXA/B 1830	77	75'
FWHM / FWTM	22.0° / 52.0°		60*
Efficiency	85 %	2 100	
Peak intensity	3.8 cd/lm		
LEDs/each optic	1	e. 200	45°
Light colour/type	White		
Required component		200	
C18432_ADELIA-		30° - 50° - 50°	36.
Bender Wirth: 637	b Hekla	Light distribution files	



SAMSUNG

LED	LC003D /	
FWHM / FWTM	20.0° / 37	
Efficiency	90 %	
Peak intensity	5.2 cd/lm	
LEDs/each optic	1	
Light colour/type	White	
Required components:		
F17435_HEKLA-G2-C		
C18432_ADELIA-ADAPTER-C		

LC003D / LC006D / LC009D / LC013D 20.0° / 37.0° 90 % 5.2 cd/lm 1 White



Light distribution files

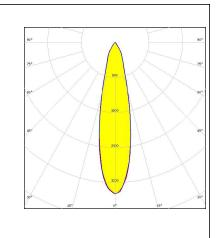
SAMSUNG LC003D / LC006D / LC009D / LC013D I FD FWHM / FWTM 18.0° / 36.0° 87 % Efficiency Peak intensity 5.3 cd/lm LEDs/each optic 1 Light colour/type White Required components: F17435_HEKLA-G2-C C18432_ADELIA-ADAPTER-C Light distribution files SAMSUNG LC016D / LC019D / LC026D / LC033D LED FWHM / FWTM 24.0° / 56.0° Efficiency 85 % Peak intensity 3.3 cd/lm LEDs/each optic 1 White Light colour/type Required components: F17438_HEKLA-G2-I C18432_ADELIA-ADAPTER-C Light distribution files



SAMSUNG

LED	LC016D / L		
FWHM / FWTM	24.0° / 56.0		
Efficiency	88 %		
Peak intensity	3.5 cd/lm		
LEDs/each optic	1		
Light colour/type	White		
Required components:			
F17438_HEKLA-G2-I			
C18432_ADELIA-ADAPTER-C			

LC016D / LC019D / LC026D / LC033D 24.0° / 56.0° 88 % 3.5 cd/lm 1 White



Light distribution files



GENERAL INFORMATION:

NOTE: The typical beam angle will be changed by different color, chip size and chip position tolerance. The typical total beam angle is the full angle measured where the luminous intensity is half of the peak value.

Due to use of high power COB's with this product, special attention to proper thermal design is highly recommended. LEDiL has no liability for direct, indirect or consecutive damages arising from the LEDiL products being used outside of the recommended temperature range.

MATERIALS:

As part of our continuous research and improvement processes, and to ensure the best possible quality and availability of our products, LEDiL reserves the right to change material grades without notice.

PRODUCT DATA USER AGREEMENT AND DISCLAIMER:

The measured data in the provided downloadable LEDiL Product Datasheets and Mechanical 2D-Drawings is rounded and provided as reference for planning. LEDiL Oy's optical specifications have been verified by conducting performance testing of the products in accordance with the company's quality system. The reported data are averaged results of multiple measurements with typical variation. LEDiL Oy reserves the right to without prior notification make changes and improvements to its products.

LEDiL Oy assumes neither warranty, nor guarantee nor any other liability of any kind for the contents and correctness of the provided data. The provided data has been generated with highest diligence but the provided data may in reality not represent the complete possible variation range of all intrinsic parameters. Therefore, in certain cases a deviation from the provided data could occur.

LEDiL Oy reserves the right to undertake technical changes of its products without further notification which could lead to changes in the provided data. LEDiL Oy assumes no liability of any kind for the possible deviation from any provided data or any other damage resulting from the usage of the provided data.

The user agrees to this disclaimer and user agreement with the download or usage of the provided files.

LEDiL Oy

Joensuunkatu 7 FI-24240 SALO Finland

LEDiL Inc.

228 West Page Street Suite D Sycamore IL 60178 USA

Ledil Optics Technology (Shenzhen) Co., Ltd. # 405 , Block B Casic Motor Building Shenzhen 518057 P.R.CHINA

Local sales and technical support www.ledil.com/ where_to_buy

Shipping locations

Poznan, Poland Hong Kong, China

Distribution Partners

www.ledil.com/ where_to_buy