

IT FIT 40/220...240/350 CS D L

ICUTRONIC IT FIT D CS L (non-isolated) | Linear / Area Constant Current - Non dimmable



Product family features

- Output current: 200/250/300/350 mA
- Low THD <15% @ full loadOutput power: 5 W 18.9 W
- Input voltage: 220 240 VAC
- Ambient temp range ta: -25 to +50 °C
- Wide output voltage range
- Low LF-ripple < 5%
- Very high efficiency up to 87%
- Fixed output (no dimming)
- 5 years guarantee*

Product family benefits

- Flexible with 1 driver offers 4 output currents
- High quality light with very low ripple
- Very high efficiency up to 87%
- Enable slim fixture design with flat 21 mm height metal housing
- Long lasting and high reliability
- Non-isolated driver

Areas of application

- Linear and area lighting
- Office, industrial and shop lighting

Product datasheet

Technical data

Electrical data

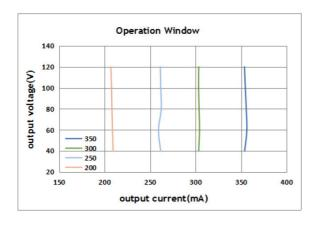
Naminal investment	220240 V
Nominal input voltage	22U24U V
Mains frequency	50/60 Hz
Input voltage AC	198264 V
Current set	DipSwitch
Power factor λ	0.92
Efficiency in full-load	92 % 1)
Device power loss	3.65 W ²⁾
Inrush current	21.7 A ³⁾
Max. ECG no. on circuit breaker 10 A (B)	22
Max. ECG no. on circuit breaker 10 A (C)	33
Max. ECG no. on circuit breaker 16 A (B)	34
Max. ECG no. on circuit breaker 16 A (C)	54
Max. ECG no. on circuit breaker 25 A (B)	
Surge capability (L/N-Ground)	2 kV
Surge capability (L-N)	1 kV
Nominal output voltage	40120 V ⁴⁾
Nominal output current	200 / 250 / 300 / 350 mA ⁵⁾
Output ripple current (100 Hz)	< 5 %
Output PSTLM	≤1
Output SVM	≤0.4
Nominal output power	842 W
Maximum output power	42 W

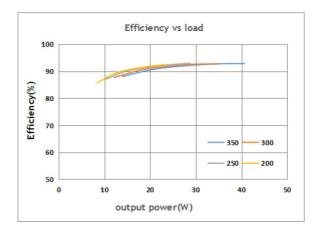
 $^{^{1)}}$ at 230 V, 50 Hz

²⁾ At 230 V, Input power 22 W max.

³⁾ t = 220 μ s typical (measured at 50 % I) peak 4) At 200/250 mA output current / At 300/350 mA output current

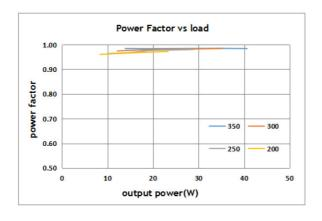
^{5) &}lt;sub>±5%</sub>

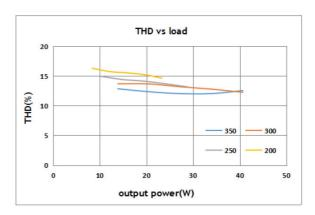




IT FIT 40 CS D L Operating Window

IT FIT 40 CS D L Typical Efficiency vs. Load

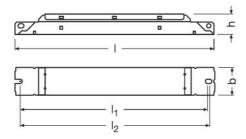


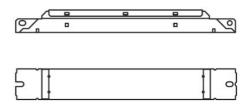


IT FIT 40 CS D L Typical Power Factor vs. Load

IT FIT 40 CS D L Typical THD Vs Load

Dimensions & weight





	,
Mounting hole spacing, length	200.0 mm
Product weight	116.00 g
Cable cross-section, input side	0.51.5 / 0.751.5 mm ² 1)
Cable cross-section, output side	0.51.5 / 0.751.5 mm ² 1)
Wire preparation length, input side	8.59.5 mm
Length	210.0 mm
Width	30.0 mm
Height	21.0 mm

¹⁾ Solid/ Flexible Leads

Temperatures & operating conditions

Ambient temperature range	-25+50 °C
Maximum temperature at tc test point	75 °C
Max.housing temperature in case of fault	110 °C
Temperature range at storage	-2580 °C
Permitted rel. humidity during operation	585 % ¹⁾

 $^{^{1)}\,\}mathrm{Maximum}$ 56 days/year at 85 %

Lifespan

ECG lifetime	50000 / 100000 h ¹⁾
1) At maximum T = 70° C / 10% failure rate	

Additional product data

Encapsulated	No
Predecessor EAN	4052899617391

Capabilities

Dimmable	No

Product datasheet

Overheating protection	Automatic reversible
Overload protection	Automatic reversible
Short-circuit protection	Automatic reversible
No-load proof	Yes
Intended for no-load operation	No
Max. cable length to lamp/LED module	2.0 m ¹⁾
Suitable for fixtures with prot. class	1/11
Number of channels	1

 $^{^{1)}}$ Output wires must be routed as close as possible to each other $\,$

Programming

Box programming	No
Tuner4TRONIC	No
Tuner4TRONIC Field App	No

Certificates & standards

Approval marks – approval	CE / ENEC / CCC / RCM / BIS / TISI / EAC / UKCA ¹⁾	
Standards	Acc. to IEC 61347-1/Acc. to IEC 61347-2-13/Acc. to IEC 62384/Acc. to IEC 61000-3-2/Acc. to IEC 61547/Acc. to IEC 6100-4-5	
Type of protection	IP20	

¹⁾ In preparation

Logistical data

Commodity code	850440829000
----------------	--------------

Environmental information

Information according Art. 33 of EU Regulation (EC) 1907/2006 (REACh)			
Date of Declaration	08-09-2022		
Primary Article Identifier	4062172212687		
Candidate List Substance 1	Lead		
CAS No. of substance 1	7439-92-1		
Safe Use Instruction	The identification of the Candidate List substance is sufficient to allow safe use of the article.		
Declaration No. in SCIP database	0740da1d-5421-489d-b403-b2a36d9f4def		

Download Data

File

Product datasheet



User instruction User instruction



Certificates

IT FIT CS L DEKRA 35 117749 080321



Certificates

IT FIT CS L CB NL 71241 080321

Ecodesign regulation information:

Intended for use with LED modules.

The forward voltage of the LED light source shall be within the defined operating window of the control gear in all operating conditions including dimming if applicable.

Separate control gear and light sources must be disposed of at certified disposal companies in accordance with Directive 2012/19/EU (WEEE) in the EU and with Waste Electrical and Electronic Equipment (WEEE) Regulations 2013 in the UK. For this purpose, collection points for recycling centres and take-back systems (CRSO) are available from retailers or private disposal companies, which accept separate control gear and light sources free of charge. In this way, raw materials are conserved and materials are recycled.

Logistical Data

Product code	Product description	Packaging unit (Pieces/Unit)	Dimensions (length x width x height)	Volume	Gross weight
4062172212687	IT FIT 40/220240/350 CS D L	Shipping carton box 20	237 mm x 162 mm x 130 mm	4.99 dm³	2629.00 g

The mentioned product code describes the smallest quantity unit which can be ordered. One shipping unit can contain one or more single products. When placing an order, for the quantity please enter single or multiples of a shipping unit.

Disclaimer

Subject to change without notice. Errors and omission excepted. Always make sure to use the most recent release.