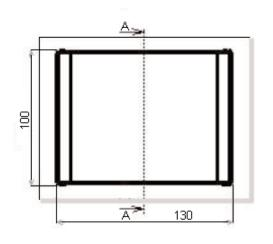
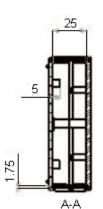


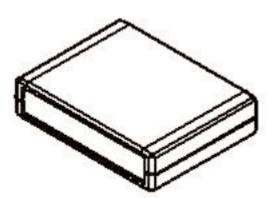
PART NO.

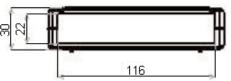
MCRM2015S

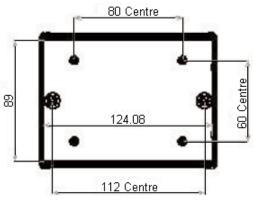
		REVISIONS						
ECN #	ECN # REV DESCRIPTION		DRAWN	DATE	CHECKD	DATE	APPRVD	DATE
-	Α	RELEASED	Kiran	06/2/08	Suresh	06/2/08	G. C	21/2/08











Dimensions: Millimetres

This data sheet and its contents (the "Information") belong to the Premier Farnell Group (the "Group") or are licensed to it. No licence is granted for the use of it other than for information purposes in connection with the products to which it relates. No licence of any intellectual property rights is granted. The Information is subject to change without notice and replaces all data sheets previously supplied. The Information supplied is believed to be accurate but the Group assumes no responsibility for its accuracy or completeness, any error in or omission from it or for any use made of it. Users of this data sheet should check for themselves the Information and the suitability of the products for their purpose and not make any assumptions based on information included or omitted. Liability for loss or damage resulting from any reliance on the Information or use of it (including liability resulting from negligence or where the Group was aware of the possibility of such loss or damage arising) is excluded. This will not operate to limit or restrict the Group silability for death or personal injuny resulting from its negligence.

TOLERANCES:

UNLESS OTHERWISE SPECIFIED, DIMENSIONS ARE FOR REFERENCE PURPOSES ONLY.

	DRAWN BY:	DATE:				
	Kiran	06/02/08				
	CHECKED BY:	DATE:				
	Suresh	06/02/08				
	APPROVED BY:	DATE:				
	G.Cook	21/02/08				

DRAWING TITLE:								
Desk Top Instrum					se - AB	S		
SIZE DWG NO.		ı	M10000732	1	ELECTRONIC FILE RM2015S DWG			REV A
SCALE: NTS			U.O.M.: mm		SHEET:	1	OF	2



PART NO.

MCRM2015S

		REVISIONS						
ECN #	ECN # REV DESCRIPTION		DRAWN	DATE	CHECKD	DATE	APPRVD	DATE
-	Α	RELEASED	Kiran	06/2/08	Suresh	06/2/08	G. C	21/2/08

Specifications:

Material : Resin ABS.

Supply : Fixing screws x 2 pieces

PCB mounting screw x 4 pieces.

Option : Stand feet x 2 pieces

IR front panel : PMMA dark red

AL Panel : Anodized aluminium material.

Part Number Table

Size (L x W x D)	Part Number
130 x 100 x 30	MCRM2015S

Dimensions : Millimetres

This data sheet and its contents (the "Information") belong to the Premier Farnell Group (the "Group") or are licensed to it. No licence is granted for the use of it other than for information purposes in connection with the products to which it relates. No licence of any intellectual property rights is granted. The Information is subject to change without notice and replaces all data sheets previously supplied. The Information supplied is believed to be accurate but the Group assumes no responsibility for its accuracy or completeness, any error in or omission from it or for any use made of it. Users of this data sheet should check for themselves the Information and the suitability of the products for their purpose and not make any assumptions based on information included or omitted. Liability for loss or damage resulting from any reliance on the Information or use of it (including liability resulting from regigence or where the Group was aware of the possibility of such loss or damage arising) is excluded. This will not operate to limit or restrict the Group's liability for death or personal injury resulting from its negligence. SPC MULTICOMP is the registered trademark of the Group. © Premier Farnell plc 2008.

TOLERANCES: DRAWN BY: DATE: 06/02/08 Kiran UNLESS OTHERWISE CHECKED BY: DATE: SPECIFIED, DIMENSIONS ARE 06/02/08 Suresh FOR REFERENCE APPROVED BY: DATE: PURPOSES ONLY. 21/02/08 G.Cook

DRAWING TITLE:								
Desk Top Instrument Case - ABS								
SIZE DWG NO.			M10000732		TRONIC FILE 115S_DWG			REV A
SCALE: NTS			U.O.M.: mm		SHEET:	2	OF	2