


Antenna YF0006PA Datasheet

Antenna Services

Version: 1.1

Date: 2023-06-12

Status: Released





At Quectel, our aim is to provide timely and comprehensive services to our customers. If you require any assistance, please contact our headquarters:

Quectel Wireless Solutions Co., Ltd.

Building 5, Shanghai Business Park Phase III (Area B), No.1016 Tianlin Road, Minhang District, Shanghai 200233, China

Tel: +86 21 5108 6236 Email: <u>info@quectel.com</u>

Or our local offices. For more information, please visit:

http://www.quectel.com/support/sales.htm.

For technical support, or to report documentation errors, please visit:

http://www.quectel.com/support/technical.htm.

Or email us at: support@quectel.com.

Legal Notices

We offer information as a service to you. The provided information is based on your requirements and we make every effort to ensure its quality. You agree that you are responsible for using independent analysis and evaluation in designing intended products, and we provide reference designs for illustrative purposes only. Before using any hardware, software or service guided by this document, please read this notice carefully. Even though we employ commercially reasonable efforts to provide the best possible experience, you hereby acknowledge and agree that this document and related services hereunder are provided to you on an "as available" basis. We may revise or restate this document from time to time at our sole discretion without any prior notice to you.

Use and Disclosure Restrictions

License Agreements

Documents and information provided by us shall be kept confidential, unless specific permission is granted. They shall not be accessed or used for any purpose except as expressly provided herein.

Copyright

Our and third-party products hereunder may contain copyrighted material. Such copyrighted material shall not be copied, reproduced, distributed, merged, published, translated, or modified without prior written consent. We and the third party have exclusive rights over copyrighted material. No license shall be granted or conveyed under any patents, copyrights, trademarks, or service mark rights. To avoid ambiguities, purchasing in any form cannot be deemed as granting a license other than the normal non-exclusive, royalty-free license to use the material. We reserve the right to take legal action for noncompliance with abovementioned requirements, unauthorized use, or other illegal or malicious use of the material.

Antenna_Datasheet 1 / 16



Trademarks

Except as otherwise set forth herein, nothing in this document shall be construed as conferring any rights to use any trademark, trade name or name, abbreviation, or counterfeit product thereof owned by Quectel or any third party in advertising, publicity, or other aspects.

Third-Party Rights

This document may refer to hardware, software and/or documentation owned by one or more third parties ("third-party materials"). Use of such third-party materials shall be governed by all restrictions and obligations applicable thereto.

We make no warranty or representation, either express or implied, regarding the third-party materials, including but not limited to any implied or statutory, warranties of merchantability or fitness for a particular purpose, quiet enjoyment, system integration, information accuracy, and non-infringement of any third-party intellectual property rights with regard to the licensed technology or use thereof. Nothing herein constitutes a representation or warranty by us to either develop, enhance, modify, distribute, market, sell, offer for sale, or otherwise maintain production of any our products or any other hardware, software, device, tool, information, or product. We moreover disclaim any and all warranties arising from the course of dealing or usage of trade.

Privacy Policy

To implement module functionality, certain device data are uploaded to Quectel's or third-party's servers, including carriers, chipset suppliers or customer-designated servers. Quectel, strictly abiding by the relevant laws and regulations, shall retain, use, disclose or otherwise process relevant data for the purpose of performing the service only or as permitted by applicable laws. Before data interaction with third parties, please be informed of their privacy and data security policy.

Disclaimer

- a) We acknowledge no liability for any injury or damage arising from the reliance upon the information.
- b) We shall bear no liability resulting from any inaccuracies or omissions, or from the use of the information contained herein.
- c) While we have made every effort to ensure that the functions and features under development are free from errors, it is possible that they could contain errors, inaccuracies, and omissions. Unless otherwise provided by valid agreement, we make no warranties of any kind, either implied or express, and exclude all liability for any loss or damage suffered in connection with the use of features and functions under development, to the maximum extent permitted by law, regardless of whether such loss or damage may have been foreseeable.
- d) We are not responsible for the accessibility, safety, accuracy, availability, legality, or completeness of information, advertising, commercial offers, products, services, and materials on third-party websites and third-party resources.

Copyright © Quectel Wireless Solutions Co., Ltd. 2023. All rights reserved.

Antenna_Datasheet 2 / 16



About the Document

Revision History

Version	Date	Author	Note
-	2022-07-25	Andy MIAO/ Joye WANG	Creation of the document
1.0	2022-09-08	Andy MIAO/ Joye WANG	First official release
1.1	2023-06-12	David LIU/ Vinnie LIU	Added the packaging information (Chapter 6).

Antenna_Datasheet 3 / 16



Contents

Ab Co	contents	4
1	Product Description	5
2	Product Features	5
3	Product Specifications	6
4	Overall Performance	7
	4.1. Test Environment	
	4.2. VSWR	8
	4.3. Efficiency	9
	4.4. Gain	10
	4.5. Radiation Pattern	
	4.5.1. 820 MHz	
	4.5.2. 2200 MHz	13
5	Product Size	14
6	Packaging	15




1 Product Description

This Quectel embedded 4G FPC antenna covers main 4G LTE bands and is compatible with 3G/2G/LPWA bands. Featuring high efficiency and gain, it is an ideal antenna for a smooth and stable connection with high-efficiency data transmission even under the influence of the device's internal structure. Ground plane independent, it's designed to be mounted directly to the underside of either a plastic or non-metallic enclosure. Ease of integration with a cable and connector which can be customized to meet your product design and RF module.

2 Product Features

- Cellular LTE
- High efficiency
- Excellent performance



Antenna_Datasheet 5 / 16



3 Product Specifications

Passive Electrical Specifications						
Frequency Range	690–2700 MHz					
Input Impedance	50 Ω					
VSWR	≤ 3.0					
Gain	≤ 3.5 dBi					
Polarization Type	Linear					
Mechanical Specifications						
Antenna Size (mm)	50 × 25					
Material	FPC					
Cable Type	Ф1.13 Black & 90 mm					
Connector	IPEX 1					
Color	Black					
Mounting Type	Adhesive					
Working Temperature	-40 °C to +85 °C					

Antenna_Datasheet 6 / 16



4 Overall Performance

4.1. Test Environment

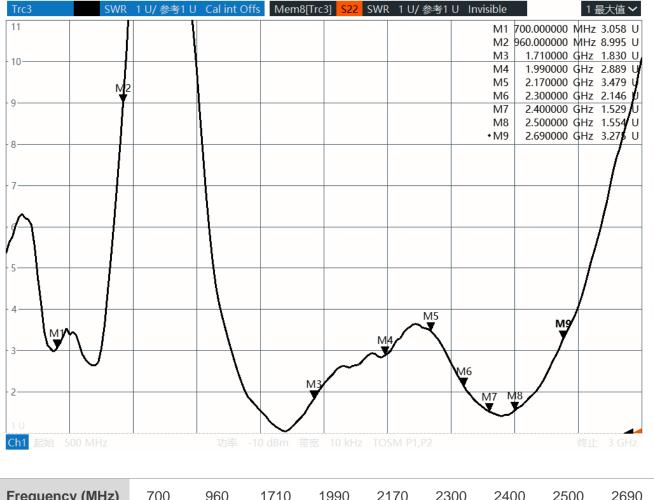
- KEYSIGHT ENA Network Analyzer E5063A 100 kHz 8.5 GHz
- RayZone® 2800 Chamber 5G (FR1) SISO/MIMO, 600 MHz 8.5 GHz



Antenna_Datasheet 7 / 16



4.2. VSWR

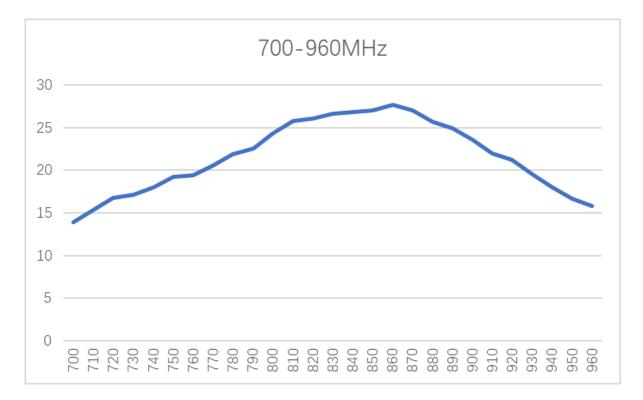


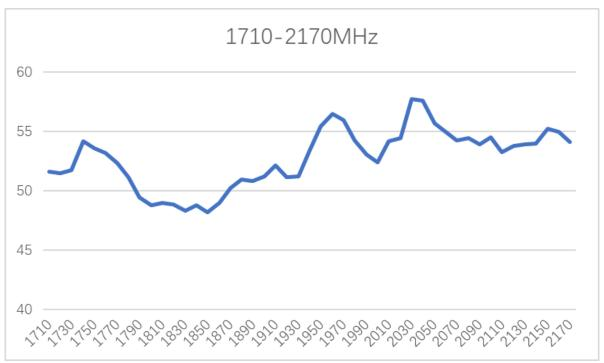
Frequency (MHz)	700	960	1710	1990	2170	2300	2400	2500	2690
VSWR	3.06	8.99	1.83	2.88	3.48	2.15	1.53	1.55	3.28

Antenna_Datasheet 8 / 16



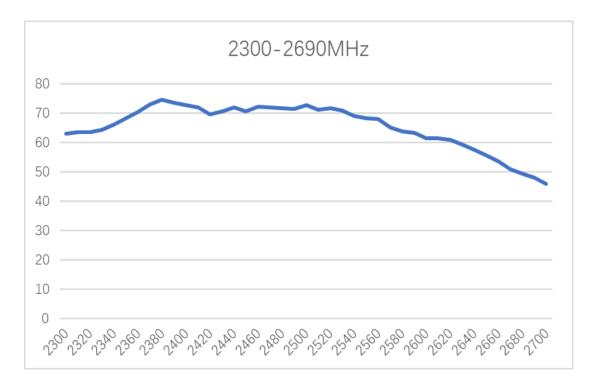
4.3. Efficiency





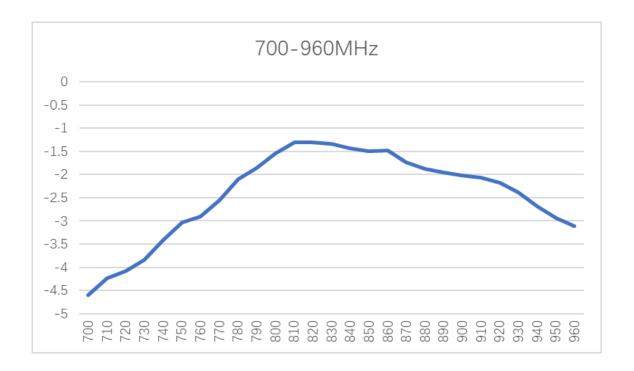
Antenna_Datasheet 9 / 16





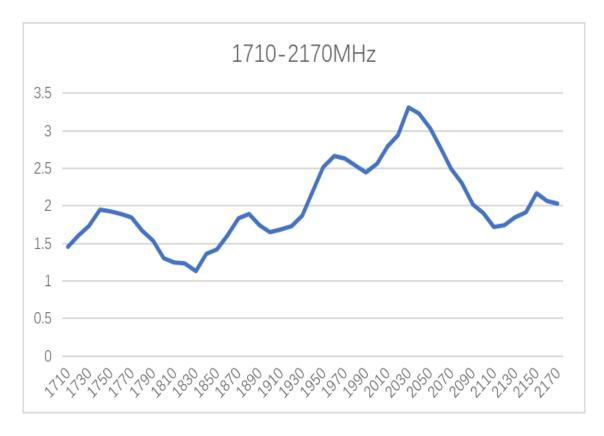
Frequency (MHz)	690	820	960	1710	1990	2170	2300	2500	2690
Efficiency (%)	13.9	26.0	15.8	51.59	53.0	54.1	63.0	71.2	48.0

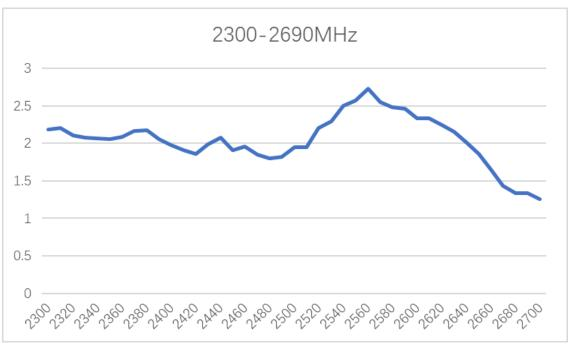
4.4. Gain



Antenna_Datasheet 10 / 16








Frequency (MHz)	690	820	960	1710	1990	2170	2300	2500	2690
Gain (dBi)	-4.60	-1.31	-3.11	1.46	2.45	2.03	2.19	1.95	1.34

Antenna_Datasheet 11 / 16

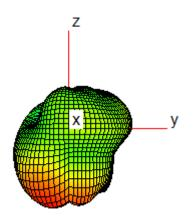


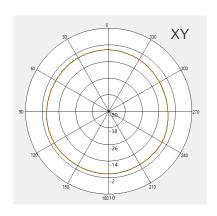
4.5. Radiation Pattern

Test condition: free space



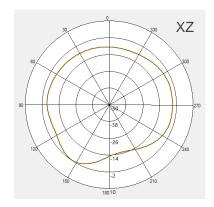
4.5.1. 820 MHz

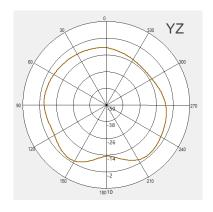




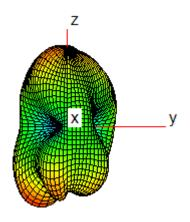
Antenna_Datasheet 12 / 16

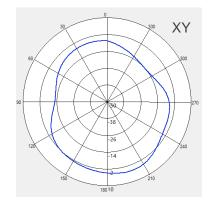


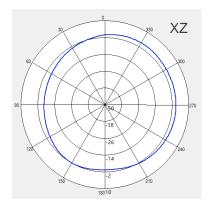


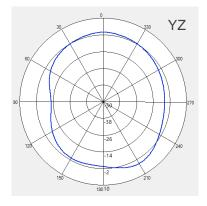


4.5.2. 2200 MHz







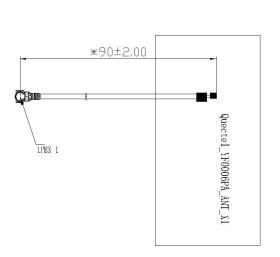


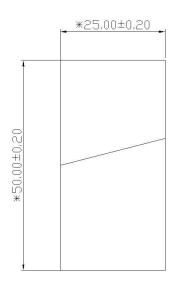
Antenna_Datasheet 13 / 16



5 Product Size

ROHS





Antenna_Datasheet 14 / 16

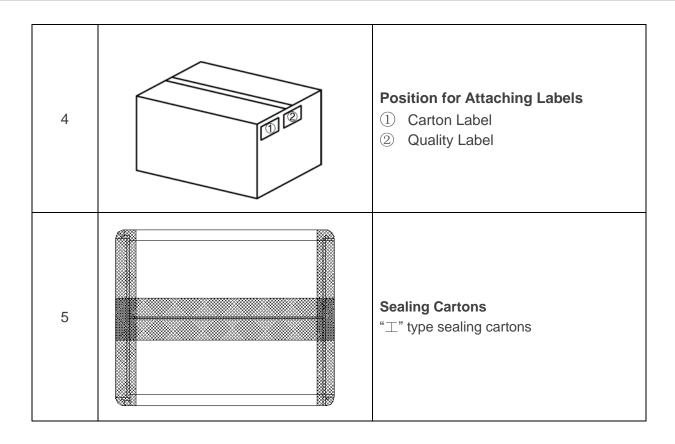


6 Packaging

Step	Packaging Picture / 2D Picture	Description
1	20pcs/tie	The product terminal is wrapped with EPE foam. 20 PCS/Tie
2	x10 200pcs/bag	200 antenna products in a PE bag. (200 PCS / PE Bag)
3	X 10	10 PE Bags / Carton Box (2000 PCS / Carton Box) Carton Size: L × W × H = 340 × 260 × 140 mm

Antenna_Datasheet 15 / 16





Antenna_Datasheet 16 / 16