1.6X0.8mm SMD CHIP LED LAMP

Part Number: KPT-1608ZGC Green



ATTENTION OBSERVE PRECAUTIONS FOR HANDLING ELECTROSTATIC DISCHARGE SENSITIVE DEVICES

Features

- 1.6mmX0.8mm SMT LED, 0.75mm thickness.
- Low power consumption.
- Wide viewing angle.
- Ideal for backlight and indicator.
- Various colors and lens types available.
- Package: 2000pcs / reel .
- Moisture sensitivity level : level 3.
- RoHS compliant.

Description

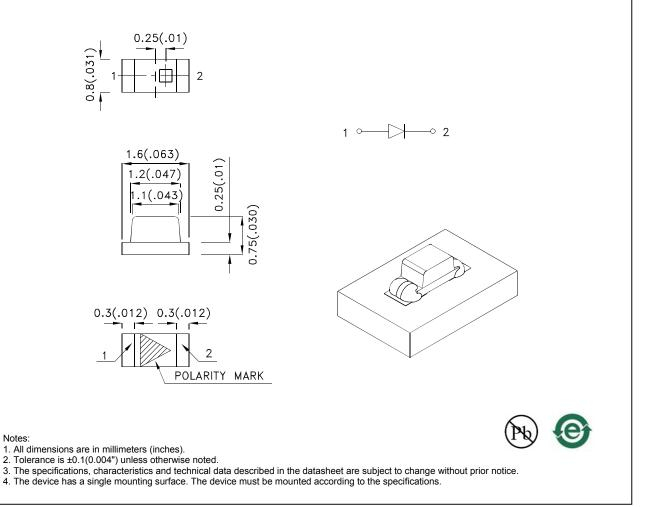
The Green source color devices are made with InGaN on Sapphire Light Emitting Diode.

Static electricity and surge damage the LEDS.

It is recommended to use a wrist band or anti-electrostatic glove when handling the LEDs.

All devices, equipment and machinery must be electrically grounded.

Package Dimensions



SPEC NO: DSAE3256 APPROVED: WYNEC REV NO: V.11B CHECKED: Allen Liu DATE: JUN/05/2012 DRAWN: F.Cui PAGE: 1 OF 5 ERP: 1203003342

Salaatian Cuida

Selection Guide								
Part No.	Dice	e Lens Type		Dice Lens Type Iv (mcd) [2]		<i>,</i> - -	Viewing Angle [1]	
			Min.	Тур.	201/2			
KPT-1608ZGC	Green (InGaN)	Water Clear	200	400	120°			

Notes:

1. θ 1/2 is the angle from optical centerline where the luminous intensity is 1/2 of the optical peak value.

2. Luminous intensity/ luminous Flux: +/-15%.

3. Luminous intensity value is traceable to the CIE127-2007 compliant national standards.

Electrical / Optical Characteristics at TA=25°C

Symbol	Parameter	Device	Тур.	Max.	Units	Test Conditions
λpeak	Peak Wavelength	Green	515		nm	I⊧=20mA
λD [1]	Dominant Wavelength	Green	525		nm	I⊧=20mA
Δλ1/2	Spectral Line Half-width	Green	30		nm	I⊧=20mA
С	Capacitance	Green	45		pF	VF=0V;f=1MHz
VF [2]	Forward Voltage	Green	3.3	4.1	V	I⊧=20mA
lr	Reverse Current	Green		50	uA	Vr=5V

Notes:

1.Wavelength: +/-1nm.

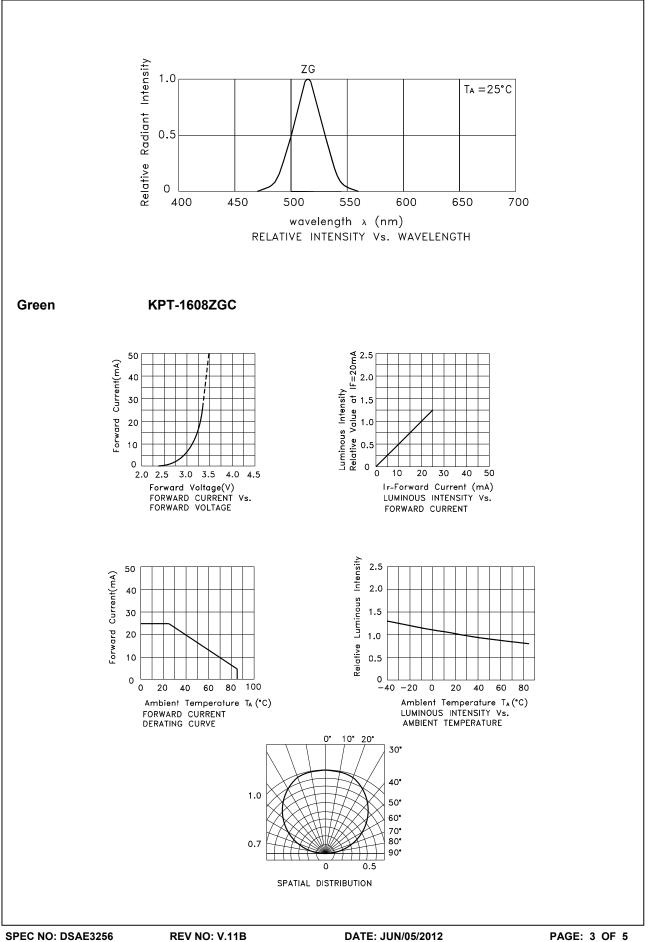
Forward Voltage: +/-0.1V.
Wavelength value is traceable to the CIE127-2007 compliant national standards.

Absolute Maximum Ratings at TA=25°C

Parameter	Green	Units	
Power dissipation	102.5	mW	
DC Forward Current	25	mA	
Peak Forward Current [1]	150	mA	
Reverse Voltage	5	V	
Operating Temperature	-40°C To +85°C		
Storage Temperature	-40°C To +85°C		

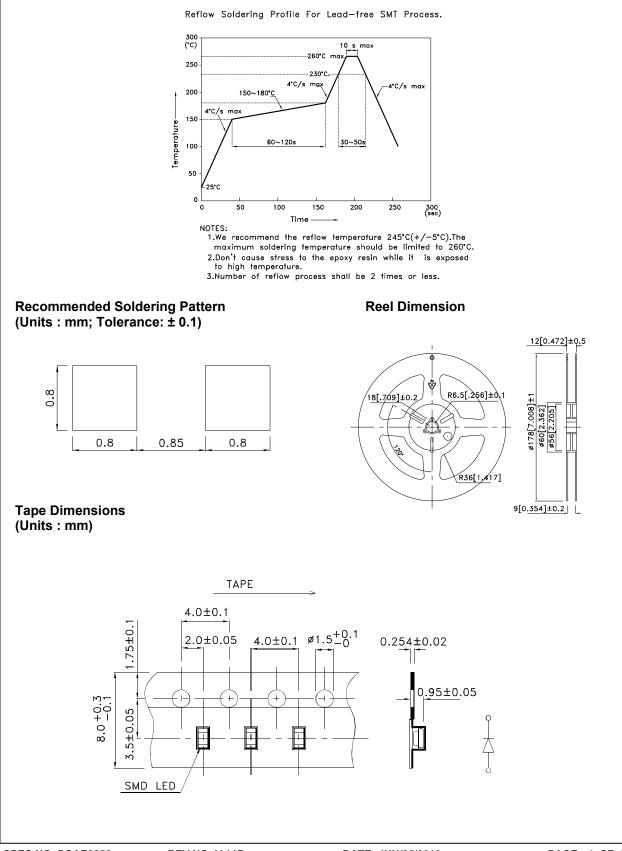
Note:

1. 1/10 Duty Cycle, 0.1ms Pulse Width.



KPT-1608ZGC

Reflow soldering is recommended and the soldering profile is shown below. Other soldering methods are not recommended as they might cause damage to the product.



DATE: JUN/05/2012 DRAWN: F.Cui

